PRESENT SIMPLE



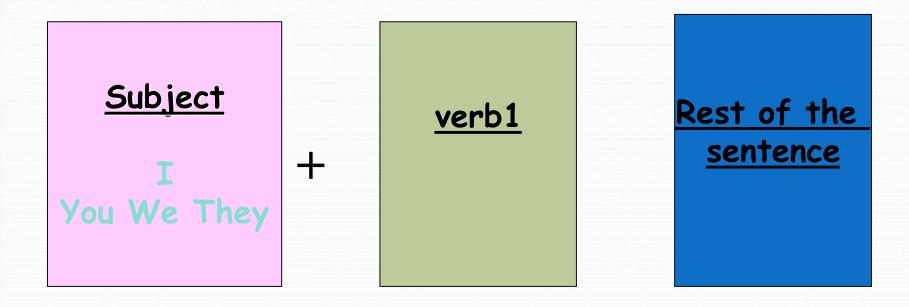
## PRESENT SIMPLE

We use the Present Simple to describe habits, facts, states and regular actions.

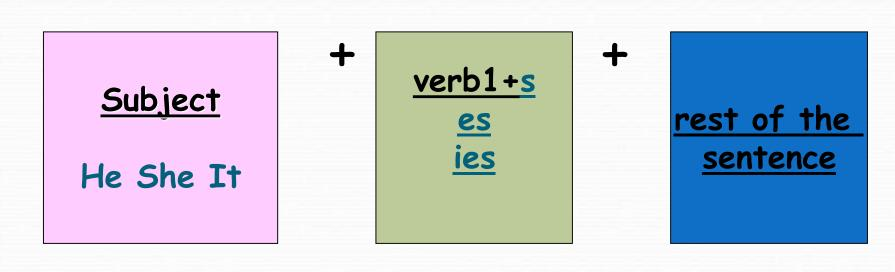
It is the most common tense in English.

### First: We will divide the Pronouns into 2 groups. I You We They He She It

#### **Positive Sentences-**



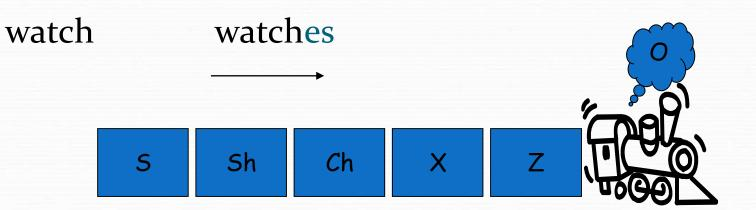
The boys go to the pool.



The boy goes to the pool.

### Rules For Adding <u>S</u> To He She It

1) We add es to the base form when the verb ends with ch, sh, s, x, z, o



2) When the verb ends with Y and there is a consonant before , we will drop it and add **ies** 

flies

fl

fly

3) When a verb ends with y and there is a owel before, we will NOT drop the y and add just s play plays

# LET'S PRACTISE

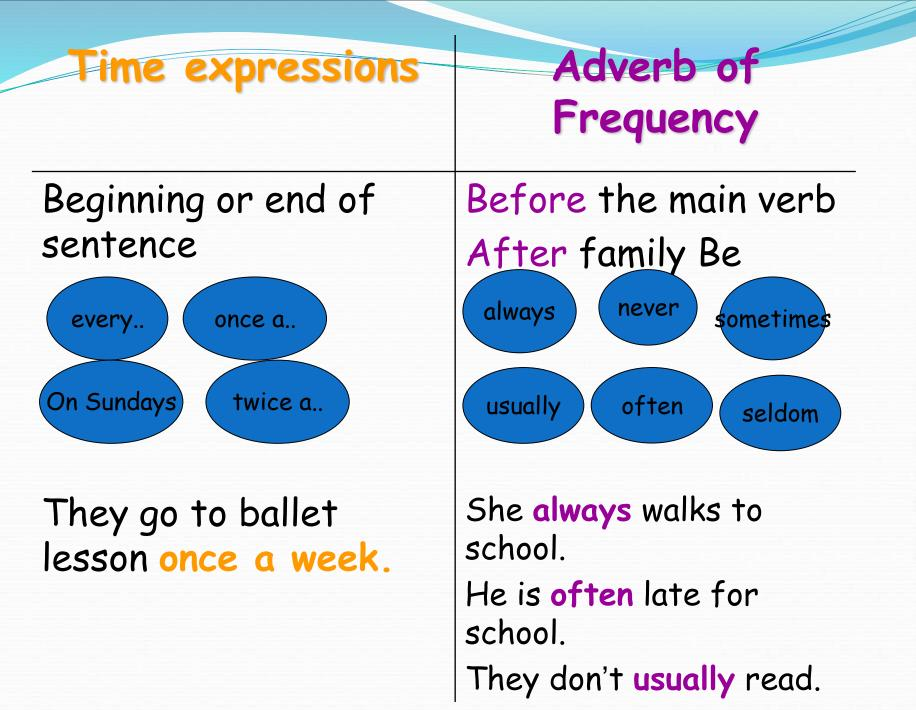
#### Fill in :

- My brother sometimes \_\_\_\_\_ (go) fishing.
  The dolls \_\_\_\_\_ (sit) on the shelf.
  The boys \_\_\_\_\_ (play) on the beach every summer.
- 4) The girl \_\_\_\_\_ (brush) her hair twice a day.

# LET'S CHECK

Fill in :

- 1) My brother sometimes goes fishing.
- 2) The dolls sit on the shelf.
- 3) The boys play on the beach every summer.
- 4) The girl brushes her hair twice a day.





#### Double click on the sites

http://www.homepages.ihug.com.au/%7Eadelegc/grammar/present\_simple/pres\_simple3.html

http://www.homepages.ihug.com.au/%7Eadelegc/grammar/present\_simple/pres\_simple4.html

http://www.agendaweb.org/verb.htm